The Annual Quality Assurance Report (AQAR) of the IQAC

All NAAC accredited institutions will submit an annual self-reviewed progress report to NAAC, through its IQAC. The report is to detail the tangible results achieved in key areas, specifically identified by the institutional IQAC at the beginning of the academic year. The AQAR will detail the results of the perspective plan worked out by the IQAC. (*Note: The AQAR period would be the Academic Year. For example, July 1, 2012 to June 30, 2013*)

```
Part - A
```

AQAR for the year (<i>for example 2013-14</i>) 2015-16						
I. Details of the Institutior	ı					
1.1 Name of the Institution	University of Lucknow					
1.2 Address Line 1	7 Badshah Bagh					
Address Line 2	Acharya Narendra Dev Marg University Road,					
City/Town	Lucknow					
State	Uttar Pradesh					
Pin Code	226001					
Institution e-mail address	registrar@lkouniv.ac.in					
Contact Nos.	0522 -2740412					
Name of the Head of the Institutio	n:					
Tel. No. with STD Code:	0522 274467					

Mobile:	9415222277
Name of the IQAC Co-ordinator:	Prof. Rajiv Manohar
Mobile:	9415000687
IQAC e-mail address:	iqaclu@gmail.com
1.3 NAAC Track ID (For ex. MHCC	DGN 18879) UPUNGN10040

OR

1.4 NAAC Executive Committee No. & Date:	
(For Example EC/32/A&A/143 dated 3-5-2004.	
This EC no. is available in the right corner-botte	om
of your institution's Accreditation Certificate)	

1.5 Website address:

www.lkouniv.ac.in

Web-link of the AQAR:

http://www.lkouniv.ac.in/reports.

For ex. http://www.ladykeanecollege.edu.in/AQAR2012-13.doc

1.6 Accreditation Details

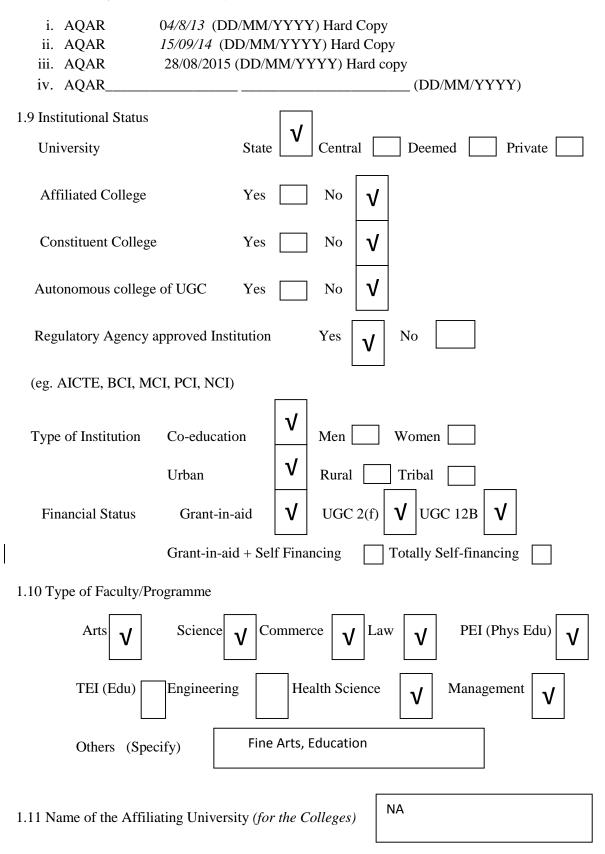
Sl. No.	Cycle	Grade	CGPA	Year of	Validity
SI. INU.	Cycle	Ulaue	CULA	Accreditation	Period
1	1 st Cycle	4*	-	2002	5 years
2	2 nd Cycle	В	2.76	2014	5 years
3	3 rd Cycle				
4	4 th Cycle				

1.7 Date of Establishment of IQAC :

DD/MM/YYYY

02/09/2011

1.8 Details of the previous year's AQAR submitted to NAAC after the latest Assessment and Accreditation by NAAC ((for example AQAR 2010-11submitted to NAAC on 12-10-2011)



1.12 Special status conferred by Central/ State Government-- UGC/CSIR/DST/DBT/ICMR etc

Autonomy by State/Central Govt. / University	State	
University with Potential for Excellence		UGC-CPE
DST Star Scheme		UGC-CE
UGC-Special Assistance Programme	V	DST-FIST V
UGC-Innovative PG programmes		Any other (<i>Specify</i>) DST PURSE
UGC-COP Programmes		
2. IQAC Composition and Activit	ties	
2.1 No. of Teachers	5	
2.2 No. of Administrative/Technical staff	02	
2.3 No. of students	NIL	
2.4 No. of Management representatives	01	
2.5 No. of Alumni	NIL	
2. 6 No. of any other stakeholder and community representatives	02	
2.7 No. of Employers/ Industrialists	NIL	
2.8 No. of other External Experts	02	
2.9 Total No. of members	12	
2.10 No. of IQAC meetings held	01	

2.11 No. of meetings with various stakeholders: No. 2 Faculty V
Non-Teaching Staff Students Alumni Others
2.12 Has IQAC received any funding from UGC during the year? Yes No
2.13 Seminars and Conferences (only quality related)
(i) No. of Seminars/Conferences/ Workshops/Symposia organized by the IQAC
Total Nos. 7 International 1 National 2 State Institution Level 5
(ii) Themes LEADERSHIP, JOB OPPORTUNITY, HIGHER EDUCATION, QUALITY ISSUES 2.14 Significant Activities and contributions made by IQAC
Sensitization campaign for quality in higher education
2.15 Plan of Action by IQAC/Outcome

The plan of action chalked out by the IQAC in the beginning of the year towards quality enhancement and the outcome achieved by the end of the year *

	Plan of Action	Achievements		
	Sensitisation about quality issues	4 w/s held and nearly 120 attended		
	* Attach the Academic Calendar of	the year as Annexure.		
2.15 V	Whether the AQAR was placed in stat	utory body Yes No V		
	Management Syndica	Any other body		
	Provide the details of the action	taken		

Criterion – I

I. Curricular Aspects

Level of the Programme	Number of existing Programmes	Number of programmes added during the year	Number of self-financing programmes	Number of value added / Career Oriented programmes
PhD	42			
PG	73	1		Food technology
UG	16	•	-	
PG Diploma	27			
Advanced Diploma	Х			
Diploma	15			
Certificate	04			
Others	09			
Total	184			
Interdisciplinary				
Innovative				

1.1 Details about Academic Programmes

1.2 (i) Flexibility of the Curriculum: CBCS/Core/Elective option / Open options 72(ii) Pattern of programmes:

Pattern	Number of programmes
Semester	73
Trimester	-
Annual	16

 1.3 Feedback from stakeholders*
 Alumni
 Parents
 Employers
 Students

 (On all aspects)
 Mode of feedback
 Online
 Manual
 V
 Co-operating schools (for PEI)

*Please provide an analysis of the feedback in the Annexure

1.4 Whether there is any revision/update of regulation or syllabi, if yes, mention their salient aspects.

Syllabus regularly updated by respective Board of Studies, Faculty board

1.5 Any new Department/Centre introduced during the year. If yes, give details.

No

Criterion – II

2. Teaching, Learning and Evaluation

2.1 Total No. of permanent faculty

	Total	Asst. Professors	Associate Professors	Professors	Others
·	388	233	111	44	-

2.2 No. of permanent faculty with Ph.D.

2.3 No. of Faculty Positions Recruited (R) and Vacant (V) during the year

	Asst.		Associa	te	Profes	sors	Others		Total	
)	Profes	sors	Professe	ors						
)	R	V	R	V	R	V	R	V	R	V
	28	51	11	37	1	37	-	-	21	144

2.4 No. of Guest and Visiting faculty and Temporary faculty G-50 V - 13

371

2.5 Faculty participation in conferences and symposia:

No. of Faculty	International level	National level	State level
Attended	06	221	110
Presented papers	26	185	NO
Resource Persons	18	123	163

2.6 Innovative processes adopted by the institution in Teaching and Learning:

	Participation in Community Service and introduced in many programmes Learning through educational program						
2.7	Total No. of actual teaching days during this academic year	208					
2.8	Examination/ Evaluation Reforms initiated by the Institution (for example: Open Book Examination, Bar Coding,				Bar coding of UG Answer Books before evaluation		
2.9	Double Valuation, Photocopy, Online Mul No. of faculty members involved in curricu restructuring/revision/syllabus developmer	lum	Questions) Prof 44	Asso. \prof. 57	Lect. 59		
	as member of Board of Study/Faculty/Curr	kshop					
2.10	Average percentage of attendance of studer	its	62%				

2.11 Course/Programme wise

distribution of pass percentage :

Title of the Programme	Total no. of students	Division						
Trogramme	appeared	Distinction %	I %	II %	III %	Pass %		
UG	11746	10	57	26	5	88%		
PG	6852	15	65	23	1	89%		
PHD	632					98%		
Others	868	25%	60%	20%	10%	90%		

2.12 How does IQAC Contribute/Monitor/Evaluate the Teaching & Learning processes :

Consultation holding sensitisation meets with faculty and employees

2.13 Initiatives undertaken towards faculty development

Faculty / Staff Development Programmes	Number of faculty benefitted
Refresher courses	92
UGC – Faculty Improvement Programme	
HRD programmes	-
Orientation programmes	71
Faculty exchange programme	11
Staff training conducted by the university	
Staff training conducted by other institutions	
Summer / Winter schools, Workshops, etc.	42
Others	217

2.14 Details of Administrative and Technical staff

Category	Number of Permanent Employees	Number of Vacant Positions	Number of permanent positions filled during the Year	Number of positions filled temporarily
Administrative Staff	1410	-	07	15
Technical Staff	310	10	-	-

Criterion – III

3. Research, Consultancy and Extension

3.1 Initiatives of the IQAC in Sensitizing/Promoting Research Climate in the institution

- 1. State Workshop on higher education
- 2. Lectures by eminent personalities on various quality issues.
- 3. Project proposal writing lectures.

3.2 Details regarding major projects

	Completed	Ongoing	Sanctioned	Submitted
Number	46	106	32	35
Outlay in Rs. Lakhs			28.2 Cr.	

3.3 Details regarding minor projects

	Completed	Ongoing	Sanctioned	Submitted
Number	01	04	02	03
Outlay in Rs. Lakhs			12lakh	

3.4 Details on research publications

	International	National	Others
Peer Review Journals	118	321	411
Non-Peer Review Journals			-
e-Journals	110	53	159
Conference proceedings	121	203	321

3.5 Details on Impact factor of publications:

Range	1-30	Average	2	h-index	3.	Nos. in SCOPUS		
-------	------	---------	---	---------	----	----------------	--	--

3.6 Research funds sanctioned and received from various funding agencies, industry and other organisations

Nature of the Project	Duration	Name of the	Total grant	Received
	Year	funding Agency	sanctioned	
Major projects	3 yrs	DST, DBT, ICSSR, FIST, ISRO	3.9 Cr	
Minor Projects	2yrs	UGC ICSSR	12 laks.	
Interdisciplinary Projects				
Industry sponsored				
Projects sponsored by the				
University/ College				
Students research projects (other than compulsory by the University)				
Any other(Specify)				
Total				

3.7 No. of books published	i) W	ith ISBN No.	11	Chapters	in Edited Bo	ooks 16		
20No 611		ithout ISBN N						
3.8 No. of University Departments receiving funds from								
	UGC-	SAP 6	CAS 02		DST-FIST)3	
	DPE				DBT Scher	ne/funds		
3.9 For colleges	Auton	omy	CPE		DBT Star S	cheme		
	INSPI	RE	CE		Any Other		OFEX 15	
3.10 Revenue generated the	rough c	onsultancy						
3.11 No. of conferences		Level	International	Natio	State	University	College	
organized by the Institu	ition	Number	04	nal 26	07	5		
		Sponsoring	DST ISRS	20	UP CST	5		
		agencies	BRNS,		GOVT			
		C	UPCST,		OF UP			
			ICSSR					
3.12 No. of faculty served a	as expe	rts, chairperso	ns or resource j	persons	64			
3.13 No. of collaborations		Internatio	onal 6 N	ational	20	Any other [
3.14 No. of linkages created during this year 2								
3.15 Total budget for research for current year in lakhs :								
From Funding agency	6.7 Cr	From	Management o	of Univer	rsity/College	None		
Total								

3.16 No. of patents received this year Type of Pat

Type of Patent		Number
National	Applied	None
	Granted	None
International	Applied	None
International	Granted	None
Commercialised	Applied	None
Commercialised	Granted	None

3.17 No. of research awards/ recognitions received by faculty and research fellows Of the institute in the year

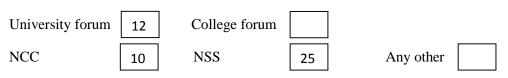
Total	International	National	State	University	Dist	College
6		02	4			

3.18 No. of faculty from the Institution who are Ph. D. Guides	349	
and students registered under them		
3.19 No. of Ph.D. awarded by faculty from the	Institution	189

3.20 No. of Research scholars receiving the Fellowships (Newly enrolled + existing ones)

	JRF	123	SRF	22	Project Fellows	76	Any other	Ν
3.21 No.	of students	Participated	in NSS e	events:	University level National level	1672 28	State level International level	52
3.22 No.	of student	s participated	l in NCC	events:				
					University level	209	State level	55
					National level	03	International level	-
3.23 No.	of Awards	s won in NSS	5:					
					University level	12	State level	4
					National level	01	International level	
3.24 No.	of Awards	s won in NCO	C:					
					University level	10	State level	_
					National level	-	International level	-

3.25 No. of Extension activities organized



3.26 Major Activities during the year in the sphere of extension activities and Institutional Social Responsibility

Voter identity card awareness camps by NSS Clean university drive by NSS. AIDs awareness campaign & Blood donation camps

Criterion – IV

4. Infrastructure and Learning Resources

4.1 Details of increase in infrastructure facilities:

Facilities	Existing	Newly created	Source of Fund	Total
Campus area	90 Acres			
Class rooms	175			
Laboratories	75			
Seminar Halls	40			
No. of important equipments purchased (1-0 lakh) during the current year.		56	Project money	
Value of the equipment purchased during the year (Rs. in Lakhs)		1.2 Cr		
Others				

4.2 Computerization of administration and library

E – Book hub created with 143 titles
Digitization of library is in progress.
Office automation software is being analysed
Development of e book hub

4.3 Library services:

	Exis	Existing		y added	Total	
	No.	Value	No.	Value	No.	Value
Text Books	562475	-	1289	34 lakh	563764	
Reference Books						
e-Books	-	-	-	-	-	-
Journals						
e-Journals						
Digital Database						
CD & Video						
Others (specify)						

4.4 Technology up gradation (overall)

	Total Computers	Computer Labs	Internet	Browsing Centres	Computer Centres	Office	Depart- ments	Others
Existing	855	10	852	2	1	250	600	
Added	65							
Total	875							

4.5 Computer, Internet access, training to teachers and students and any other programme for technology upgradation (Networking, e-Governance etc.)

Organized workshops of MS Office by Microsoft Certified	
trainers.	

4.6 Amount spent on maintenance in lakhs :

- i) ICT
- ii) Campus Infrastructure and facilities
- iii) Equipments
- iv) Others

_	
	11 Lakh
ſ	
	18 Lakh
ſ	
	10 Lakh
-	
I	

Total :

39 Lakh

Criterion – V 5. Student Support and Progression

5.1 Contribution of IQAC in enhancing awareness about Student Support Services

Lectures by top scientists. Job Fair Higher education workshop

5.2 Efforts made by the institution for tracking the progression

Departments are instructed to keep track of pass out students and liaison with them.

 5.3 (a) Total Number of students
 UG
 PG
 Ph. D.
 Others

 11746
 6852
 632
 868

- (b) No. of students outside the state
- (c) No. of international students

50	

325

Men	No	%	Women	No	%
IVICII	10853	54	women	9245	46

Last Year					This Year						
General	SC	ST	OBC	Physically Challenged	Total	General	SC	ST	OBC	Physically Challenged	Total
6558	5319	235	7130	30 19272		6978	553 3	228	732 0	35	2009 8
Demand ratio 6.2		6.2%	Dropo	out % 5							

5.4 Details of student support mechanism for coaching for competitive examinations (If any)

University runs a special minority centre for minorities and SC , ST students

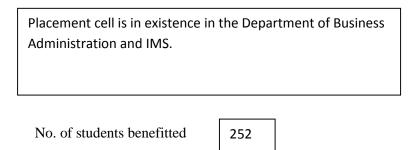
No. of students beneficiaries

431

5.5 No. of students qualified in these examinations

NET	32	SET/SLET	26	GATE	19	CAT	-
IAS/IPS etc	-	State PSC	-	UPSC	-	Others	-

5.6 Details of student counselling and career guidance



5.7 Details of campus placement

	On campus					
Number of Organizations Visited	Number of Students Participated	Number of Students Placed	Number of Students Placed			
02	232	8	-			

5.8 Details of gender sensitization programmes

Workshop on gender equality by IQAC	
Women grievance cell.	

5.9 Students Activities

5.9.1 No. of students participated in Sports, Games and other events

	State/ University level	248	National level	3	International level	-
	No. of students participa	ted in cul	tural events			
	State/ University level	223	National level	13	International level	-
5.9.2 Sports	No. of medals /awards w : State/ University level	2	idents in Sports, National level	Games and	l other events International level	
Cultural	l: State/ University level	3	National level		International level	

5.10 Scholarships and Financial Support

	Number of students	Amount
Financial support from institution		
Financial support from government	Fee Reimbursement of OBC and SC ST students by state government	
Financial support from other sources		
Number of students who received International/ National recognitions		

5.11 Student organised / initiatives

Fairs : State/ University level	٧	National level		International level	
Exhibition: State/ University level	V	National level		International level	
5.12 No. of social initiatives underta	aken b	by the students	2		

5.13 Major grievances of students (if any) redressed: _Upgraded cafeteria and Ladies Common Room.

Criterion – VI

6. Governance, Leadership and Management

6.1 State the Vision and Mission of the institution

Vision-To develop human resource for furtherance of knowledge through teaching, research and innovation and ranked amongst the top educational institutions of the world for the better service to the humanity in general and our nation in particular.

Mission- To be a University driven by values enriched with diverse cultures, to promote economic, social and spiritual advancement for an egalitarian society

6.2 Does the Institution has a management Information System

6.3 Quality improvement strategies adopted by the institution for each of the following:

6.3.1 Curriculum Development

Inclusion of student members in boards of studies of some departments

6.3.2 Teaching and Learning

Student feedback system reinforced.

6.3.3 Examination and Evaluation

Bar coding of answer sheets at UG level.

6.3.4 Research and Development

Motivating students for taking part in research activities by introducing project works in various disciplines.

6.3.5 Library, ICT and physical infrastructure / instrumentation

Increasing internet penetration and the speed of network.

6.3.6 Human Resource Management

Training programmes by some departments and HRD centre.

6.3.7 Faculty and Staff recruitment

Regularly holding selection committees.

6.3.8 Industry Interaction / Collaboration

Promoting interdepartmental and intra institutional collaboration by providing travel grants from UGC unassigned head and easing leave rules.

6.3.9 Admission of Students

Online admission process for completely transparent system.

6.4 Welfare schemes for

Teaching	Medical insurance scheme fund allocated
Non teaching	Medical insurance scheme is under process
Students	Insurance of students by student welfare department.

Yes

6.5 Total corpus fund generated

6.6 Whether annual financial audit has been done

	No	
•		

6.7 Whether Academic and Administrative Audit (AAA) has been done?

Audit Type	External		Internal		
	Yes/No Agency		Yes/No	Authority	
Academic	No	No	No	No	
Administrative	No No		No	No	

6.8 Does the University/ Autonomous College declares results within 30 days?

	For UG Programmes	Yes	٧	No		
6.9 W	For PG Programmes hat efforts are made by the University/ Autom		-		nation R	Reforms?
	Efforts made for examination reforms.					

Trying to put model answers on the web.

6.10 What efforts are made by the University to promote autonomy in the affiliated/constituent colleges?

Giving more powers to college development council.

Promoting colleges to become autonomous.

6.11 Activities and support from the Alumni Association

Regularly holding Alumni Meet on foundation day of the University.

- 6.12 Activities and support from the Parent Teacher Association
 - X
- 6.13 Development programmes for support staff

Medical insurance scheme is being chalked out for staff members.

6.14 Initiatives taken by the institution to make the campus eco-friendly

Vehicle free zone inside campus. Plantation of more trees. Rain water harvesting in new constructions.

Criterion – VII

7. Innovations and Best Practices

7.1 Innovations introduced during this academic year which have created a positive impact on the functioning of the institution. Give details.

Bar coding of UG answer sheets. Online admission process. Insurance of students.

7.2 Provide the Action Taken Report (ATR) based on the plan of action decided upon at the beginning of the year

7.3 Give two Best Practices of the institution (please see the format in the NAAC Self-study Manuals)

- 1. Introduction of CBCS
- 2. Admission in UG program through admission test

*Provide the details in annexure (annexure need to be numbered as i, ii,iii)

Yes

No

ν


7.4 Contribution to environmental awareness / protection

Planting more trees.

Introduction of water recharging at various location in the campus. Burning of fossil fuel is banned in the campus.

7.5 Whether environmental audit was conducted?

7.6 Any other relevant information the institution wishes to add. (for example SWOT Analysis)



8. Plans of institution for next year

Admission to post graduate courses to be done by admission test.

Model answer keys to be uploaded on the web.

Name Rajiv Manohar

a,

Name S B NIMSE

Signature of the Coordinator, IQAC

Signature of the Chairperson, IQAC

Feedback Analysis of University of Lucknow

The University of Lucknow works with the objective of enhancing quality oriented towards a state of the art education system in line with the objectives of enhancing social value delivery to the nation and the globe. The IQAC board has selected keeping in mind maximum representation from various stakeholders to enhance educational inputs, which includes the input provides and the users of academics. The university has introduced a fare system of providing academic feedback from the students. The feedback is taken at the level of departments. The feedback is taken through a feedback from administered to each and every student in the department. The feedback is evaluated at the department level. The qualitative issues received ruing the feedback are collated. The feedback becomes the basis of initiating appreciative as well as corrective action at the level of the department. Any feedback which appears to be implemented at the university level is brought to the IQAC board and discussed. Such feedback if found to be of universal application is recommended for application at the university level.

कुलसचिव कार्यालय

लखनऊ विश्वविद्यालय लखनऊ–226007

A TTON 74/08/15

शैक्षणिक कैलेन्डर-2015-16

मई 25 2015 से प्रवेश प्रक्रिया हेतु आनलाईन फार्म सबमिशन प्रारम्म। जुलाई 16 2015 – स्नातक कक्षायें एवं (विषम सन्नः 03, 05, 07 एवं 09) शिक्षण कार्य प्रारम्म। जुलाई 27, 2015 – स्नातकोत्तर एवं पी०जी० डिप्लोमा, आनलाइन फार्म सबमेशन की अन्तिम तिथि। अगस्त 14, 2015 – पी0एच0डी0 प्रवेश हेतु आनलाइन फार्म सबमिशन प्रारम्भ। अगस्त 30, 2015 – समस्त स्नातकोत्तर डिप्लोमा, पी०जी० डिप्लोमा कक्षाओं में प्रवेश की अन्तिम तिथि। सितम्बर 01. 2015– प्रथम सेमेस्ठर स्नातकोत्तर कक्षाओं में शिक्षण प्रारम्भ। नवम्बर 25, 2015 – विधि एवं प्रबंधन पाठ्यकमों के प्रथम,तृतीय,पंचम,सप्तम एवं नवम(विषम) सत्रों की परीक्षा तिथि। दिसम्बर 05, 2015 –अन्य पाठ्यकर्मों के प्रथम,तृतीय एवं पंचम सेमेस्टर की कक्षाओं की परीक्षा की तिथि। दिसम्बर 30, 2015 – से जनवरी 05, 2016 तक शीतकालीन अवकाश जनवरी 09, 2016 – समस्त सेमेस्टर कक्षाओं में शिक्षण कार्य प्रारम्भ। जनवरी 09, 2016 – प्रथम, तृतीय, पंचम, सप्तम एवं नवम सेमेस्टर की परीक्षाओं के परिणाम घोषित। मार्च 23, 2016 —वार्षिक परीक्षाएं प्रारम्भ। माह अप्रैल के प्रथम सप्ताह में प्रवेश प्रक्रिया प्रारम्भ। मई 01, 2016— अन्य पाठ्यकमों की द्वितीय,चतुर्थ, एवं षष्टम सेमेस्टर कक्षाओं की परीक्षा की तिथि। मई 05, 2016 से वर्ष 2016-17 तक की प्रवेश प्रक्रिया प्रारम्भ। मई 15 2016 —विधि एवं प्रबंधन पाठ्यकम की द्वितीय, चतुर्थ, षष्टम, अष्टम एवं दशम,(सम)सेमेस्टर कक्षाओं की परीक्षा की तिथि। जून 01, 2016 से 15 जुलाई, 2016 तक गीष्माअवकाश। जून 30, 2016 -समस्त कक्षाओं के परीक्षा परिणाम घोषित होने की अंतिम तिथि।

> (डा० अखिलेश कुमार मिश्रा) कुलसचिव

> > कुलसचिव

संख्या :

दिनांक :

प्रतिलिपि निम्नलिखित को सूचनार्थ एवं आवश्यक कार्यवाही हेतु प्रेषित :--

- 1. सचिव, उच्च शिक्षा अनुभाग-1, उ०प्र० शासन, लखनऊ।
- 2. सचिव कुलपति को मा0 कुलपति जी के सूचनार्थ।
- वैयक्तिक सहायक प्रतिकुलपति को प्रतिकुलपति जी के सूचनार्थ।
- 4. परीक्षा नियंत्रक, ल0वि0वि0।
- समस्त संकायाध्यक्ष, ल0वि0वि0।
- समस्त विभागाध्यक्ष, ल0वि0वि0।
- 7. समन्वयक, यू०जी०/पी०जी० प्रवेश-2014-15, ल०वि०वि०।
- कुलानुशासक, ल0वि0वि0।
- 9. अधीक्षक, निर्माण विभाग, ल0वि0वि0।
- 10. निदेशक, आई०पी०पी०आर०, ल०वि०वि०।
- 11. वित्त अधिकारी, ल0वि०वि०।
- 12. निजी सचिव कुलसचिव, ल0वि0वि0।
- 13. समस्त उपकुलसचिव, ल0वि0वि0।
- 14. समस्त प्राचार्य/प्राचार्या सम्बद्ध ल0वि0वि0।
- 15. इंचार्ज डी०टी०पी० सेल, ल०वि०वि०।